LITEC Italia Spa Via Raffaello, 31 31021 Mogliano Veneto (TV) - Italy Tel. +39 041.5960000 Fax +39 041.5970186 info@litectruss.com

www.litectruss.com





E Series

P Series trusses are designed with main tubes (50 x 2 mm) and diagonals (20 x 2 mm), and use conical connectors. They are compact and strong, and represent the perfect solution for fixed installations and the exhibition industry.

The series also includes rings and corners.



LINEAR ELEMENTS

code	cm	kg
QC30E050	29x29x50	4.0
QC30E100	29x29x100	5.9
QC30E200	29x29x200	11.8
QC30E300	29x29x300	17.7

Chords <mark>A</mark> : extruded tube Ø 50x2 mm EN AW 6082 T6		
Diagonals B : extruded tube Ø 20x2 mm EN AW 6082 T6		
Fast conical connection system.		

Load table has been prepared in accordance with DIN4113 and DIN18800. When calculating the allowable loads it is assumed that the load is suspended from the bottom chord and the truss is supported from the top chord at each end.

The values shown in the table are the allowable static loads that can be applied to the truss. This is the live load or the payload.

The self-weight of the truss has been taken into account when calculating the values in the table. It should be noted that this are idealized loading conditions and the User shall re-analyze the truss for the loading conditions which prevail for the application being considered.

	d	F
	\triangle \triangle	\bigtriangleup
	UNIF. DISTRIBUTED LOAD	CENTRE POINT
SPAN m	point load kg/m	point load kg,
4	426	1171
6	257	771

142

89

60

42

18

LOAD TABLE

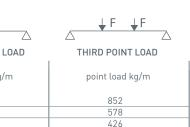
8

14

16

18

20



269

186

157

133

Notice: Black powder coating available on request	290 mm [0 -11 7/16"] 220 mm [0 -9 7/16"]
A	ID-117 10-177
в	

568

444

297 248

210

177



TIMCAT

LITEC Italia Spa Via Raffaello, 31 31021 Mogliano Veneto (TV) - Italy Tel. +39 041.5960000 Fax +39 041.5970186 infoldlitectruss.com

www.litectruss.com






E Series Corners & Accessories



QC30K8 SIX-WAY DADO



QC30EL2090 90° TWO-WAY CORNER



QC30EL3 90° THREE-WAY CORNER



QC30ET3 THREE-WAY T CORNER



FPC30E UNIVERSAL TRUSS FLOOR PLATE - 30 CM




QC30PL2ADJ ADJUSTABLE TWO-WAY CORNER

Connection Systems

TRUSS CONNECTORS




QCEFC QUICK CONNECTION SET - 4 PIECES Notice: Trusses do not include set of connectors/pins/clips



MALE CONNECTOR FITTING FOR DADO

QCEKFC DADO CONNECTION SET - 4 PIECES



EASY ATTACHMENT TO MATCH TRUSS PIN ORIENTATION Notice: DADOS do not include set of connectors/pins/clips. Quantity depends on project specification







